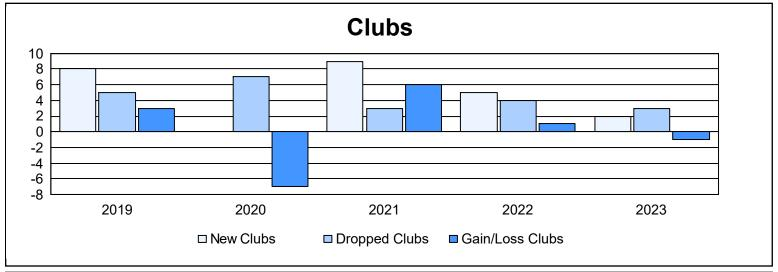
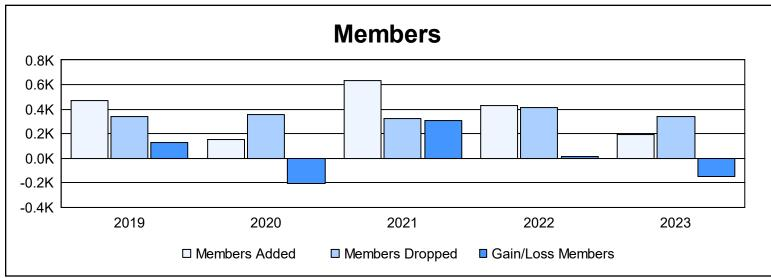
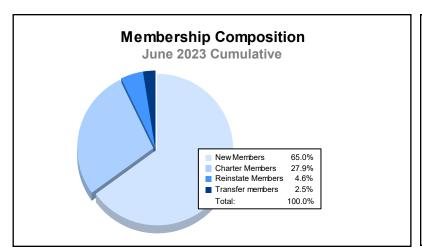
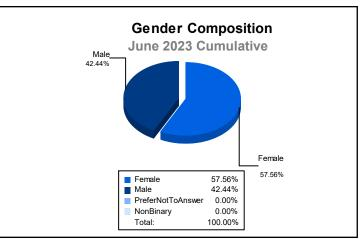
District G 1 As of June 2023 Cumulative

Year	New Clubs	Dropped Clubs	Gain/ Loss Clubs	New Members	Charter Members	Reinstate Members	Transfer Members	Total Member Added	Total Members Dropped	Gain/ Loss Members
2018-2019	8	5	3	224	222	19	4	469	341	128
2019-2020	0	7	-7	105	17	25	3	150	359	-209
2020-2021	9	3	6	259	341	29	2	631	326	305
2021-2022	5	4	1	223	119	77	7	426	411	15
2022-2023	2	3	-1	128	55	9	5	197	342	-145
Average	5	4	0	188	151	32	4	375	356	19









MBR0065 Page 2 of 2 10/6/2023 2:52:43PM